CONTACT

International Students Office, Southwest Jiaotong University



Address

RM 425, Administrative Building, Southwest Jiaotong University (Xipu Campus), No. 999, Xi'an Road, Pidu District, Chengdu, Sichuan, 611756, P. R. China



Tel

0086-28-66367381 (GMT+8: 8:30AM-12:00PM; 2:00PM-5:30PM)



Email iso@swjtu.edu.cn



Fax 0086-28-66366346



Website

https://en.swjtu.edu.cn



WHY

SWJTU





Founded in 1896 as the "Imperial Chinese Railway College", Southwest Jiaotong University (SWJTU) is one of the earliest institutions of higher engineering education in China. It has become known as "the cradle of railway engineers in China".

Our growing scientific community attracts talents from all over the world and our students have opportunities to study, research, and work with outstanding and multidisciplinary teachers, alumni, and partners. Both rigorous and dynamic, the academic environment provides outstanding opportunities for the integration of theory and practice.

Our 27 academic schools (centers) are home to over 47,000 students. More than 500 of our students come from abroad, creating a beautiful multicultural and truly inspiring international atmosphere.

SWJTU FIRSTS

SWJTU has built the world's first Test Platform for HTS Maglev Vehicle in the Evacuated Tube.

SWJTU has built a platform for bench test of high-speed trains at a speed of 600km/h, one of its kind with the highest speed, most functions and most advanced technology in the world.

The world's first high-temperature superconducting high-speed maglev engineering prototype and its test line were launched on January 13, 2021 at SWJTU

FACULTY PROFILE

2700+

Full time faculty

1800+

Professors/
Associate Professors



Academicians

(Chinese Academy of Sciences & Chinese Academy of Engineering, including double appointment)





Semester	Term Period	Nomination Deadline	Application Deadline
Fall Semester	2022.09-2023.01	2022.06.01	2022.06.30
Spring Semester	2023.03-2023.07	2022.12.01	2022.12.30

JOIN US

You can come to study at SWJTU for **one** or **two** semesters. You will be officially nominated for a spot in one of the exchange programs by your home university.

Go and ask the International Office of your home university, and you will find out the suitable exchange program with SWJTU.

ENGLISH-TAUGHT COURSES

Undergraduate courses at SWJTU are mainly taught in Chinese, while many master courses are provided in English. Some master programs can be studied entirely in English. Junior or senior undergraduate exchange students can choose English-taught master courses if they have correct prerequisites. You can consult the school first about the course selection before making the final course schedule.



APPLICATION MATERIALS

Application Materials	Note The passport shall be valid at least 6 months before	
A Copy of the Passport	the visa is obtained.	
Study Certificate	Students shall submit official study certificate issued by the current university.	
Academic Transcripts	Transcripts in languages other than English must be attached with notarized English translations.	
Study Plan	For bachelor exchange student, minimum of 200 words in Chinese or English; for master exchange student, minimum of 800 words in Chinese or English.	
Foreigner Physical Examination Form (photocopy)	The physical examinations shall cover all the items listed in the form. Incomplete forms or forms without the signature of the attending physician, or the official stamp of the hospital, or a sealed photograph of the applicant are considered as invalid. Please carefully plan your physical examination schedule as the result is valid for only 6 months.	
Non-Criminal Record Report	Non-Criminal Record Report provided by authorities of the country or permanent residence of the applicant. If the applicant is unable to provide this document, as a substitute, the applicant could contact the applied university to sign a non-criminal record commitment.	
Statutory Guardians Documents	Applicants under the age of 18 must submit relevant documents about their statutory guardians in China.	

HOW TO APPLY

Step 1

Log into the application system and register.

Application system: https://swjtu.17gz.org/



Step 2

Finish the online application

Log in with your registered account.

Choose 'Exchange Program' and your home university

Finish all application procedures.



Step 3

Submit

Please check all documents and information carefully.



Step 4

Review Starts

After passing the preliminary review, the application will be sent to respective academic schools where the final decision of acceptance is made.




Step 5

Admission and Mailing


Students who are admitted will get the admission letter and JW202 by mail.

Please make sure the mailing address on the application system is correct.

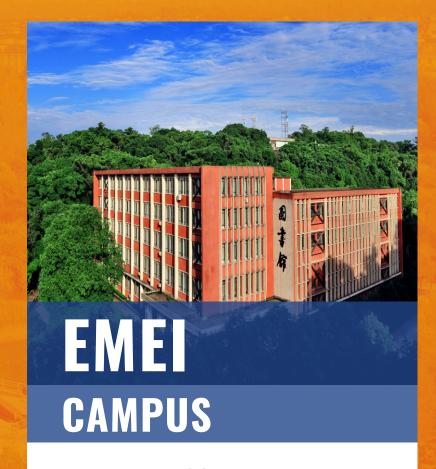
OUR CAMPUSES



Xipu campus of SWJTU is located in Pidu District, Chengdu. As the main campus of SWJTU, Xipu campus houses the administrative offices with the majority of schools and laboratories sitting there.



Jiuli campus of SWJTU is located in downtown Chengdu, with convenient transportation and the beautiful Mirror Lake. There are a number of heavy weight laboratories with significant influence in the transportation field in the world, including the State Laboratory of Rail Transit (under construction) and the State Key Laboratory of Traction Power. A "National University Science and Technology Park", recognized by the Ministry of Science and Technology and the Ministry of Education, also sits here. It is the platform for the transformation of scientific and technological achievements, the incubation of high-tech enterprises, the cultivation of innovative and entrepreneurial talents, as well as for industry-university-research cooperation.



Emei campus of SWJTU is located in the scenic area of Mount Emei, which has been inscribed on the World Cultural and Natural Heritage. With beautiful scenery, terrific environment, well-appointed teaching and living facilities and the reputation of "Garden Institution", the campus is an ideal place for further study.

TRANSPORTATION

You could easily take metro to go anywhere in Chengdu from Xipu and Jiuli campuses. You can take metro line 2, 6, and 7 to visit the downtown, the train station and also the two international airports of Chengdu. School shuttle bus between Jiuli and Xipu campuses depart in every 30 minutes, which makes it easier and convenient for you to transfer between the two campuses.



ACCOMMODATION

The accommodation is provided to exchange students in our International Students Dormitory. The fees vary from different room types, including double and triple room.





